








Series **RRV**

Verschlussklappen für Luftdurchsatzregelung

- Gehäusematerial: Galvanized steel



Lineup	
	RRV 400x200
	RRV 500x250
	RRV 500x300
	RRV 600x300
	RRV 600x350
	RRV 700x400
	RRV 800x500



RRV 900x500



RRV 1000x500