VENTS Quiet Series



Intellectual axial low-noise and energysaving fan for exhaust ventilation with air flow up to 370 m³/h

Application

- Innovative exhaust fan with stylish design for new comfort level in shower rooms, bathrooms, kitchens and other residential premises
- Maximum air flow combined with low noise level provide the ideal microclimate.
- Mounting into ventilation shafts or connection to Ø 100, 125, 150 mm.

Design

- Casing and impeller made of high-quality and durable UV-resistant plastic.
- Specially designed impeller aerodynamic profile provides high air flow and low noise.
- The compact design enables wall and ceiling mounting
- The shortened spigot for mounting into a ventilation shaft or connection to Ø 100, 125, 150 mm air ducts.
- The fan is equipped with a specially designed back valve to prevent back flow and heat losses during the fan standby.
- The fan exhaust spigot incorporates specially designed air rectifiers to reduce air turbulence, increase air pressure and lower noise level.
- High ingress protection rating ensures makes the fan the ideal solution for ventilation of a bathroom. The electronic components are protected with tight covers. Models VENTS Quiet 150 and VENTS Quiet Extra 150 are additionaly equipped with a special vibration absorbing sealer along the fan countour.

Motor

Low energy demand from 7.5 W due to new high-efficient motor.

- Maintenance-free bearings contain enough grease for 40 000 hrs non-stop operation.
- Motor on special anti-vibration dampers for vibration absorbing and silent operation.
- Motor equipped with overheating protection.
- VENTS Quiet 150 supplied with 2 speed motor. VENTS Quiet Extra 150 supplied with 2 speed high powered motor.

Modifications and Options



Quiet Extra - high-powered motor.



Quiet T - off-delay timer modification with operating time from 2 to 30 min





Quiet TH - off-delay timer modification with the operasensor ting time from 2 to 30 min and humidity sensor with threshold from 60




Quiet V - pull-cord switch modifica-





Quiet VT - modification with pull-cord switch and off-delay timer with opera-







VTH Ouiet modification with pull-cord switch,

off-delay timer with operating time from 2 to 30 min and humidity sensor with threshold from 60 to 90 %





Quiet TP – modification with off-delay timer with operating time from 2 to

30 min and motion sensor; reach distance up to 4 m, viewing angle up to 100°.

* Models VENTS Quiet 150 with modification T / TP /VT/VTH additionaly supplied with turn-on delay timer adjustable from 0 up to 2 minutes.

Operation modes of the VENTS Quiet 150 and VENTS Quiet Extra 150

Operation modes of the fans models VENTS Quiet 150 and VENTS Quiet Extra 150 with modifications T, TH, VT, VTH, TP is selected by setting the DIP switch into the required position.

Mode 1 (single-speed mode)

The fan is turned off by default. The fan starts operating at the 1st speed when the switch is closed or one of the sensors is activated.

Mode 2 (single-speed mode)

The fan is turned off by default. The fan starts operating at the 2nd speed when the switch is closed or the sensors are activated.

Mode 3 (two-speed mode)

 The fan operates at the 1st speed by default. The fan switches to the 2nd speed when the switch is closed or the sensors are activated.

Mode 4 (two-speed mode)

The fan is turned off by default. The fan starts operating at the 1st speed when the switch is closed and switches to the 2nd speed when the humidity sensor is activated.

Mode 5 (two-speed mode)

• The fan is turned off by default. The fan starts operating at the 1st speed when the switch is closed or when the humidity sensor is activated. If during the operation at the 1st speed the second even takes place. i.e. the switch is closed or the humidity sensor is activated, the fan switches to the 2nd speed.

Control

Manual control:

- Manual control with a room light switch. The switch is not included into delivery set.
- The fan is controlled by the built-in pull cord switch V. Not applied in case of ceiling mounting.
- Speed control is possible through a thyristor speed controller or through speed switch P2-1-300 (only for VENTS Quiet 150 models), see Electrical Accessories. Several fans may connected to the same controller. Speed controllers can not be connected to the fans with T, TH, TP, VT, VTH modification.

Automatic control:

- By the electronic control unit BU-1-60 (see Electrical Accessories). The control unit is supplied separately.
- By the timer T (the built-in turn-off delay timer enables the fan operation within 2 to 30 minutes after the fan switching off).
- By the humidity sensor and timer **TH** (if the humidity level in the room exceeds the sensor threshold within 60-90 % the fan switches automatically on and operates until the humidity level drops to the standard level, after that the fan continues operating within the set time period and shuts down).
- By the motion sensor and timer **TP** (if motion is detected in the reach area, the fan is switched automatically and operates within the set time period from 2 to 30 min). Reach distance up to 4 m, the max. viewing angle 100°.

Mounting features

- Installation directly inside a ventilation shaft.
- Flexible air ducts may be used in case of remote location of the ventilation shaft. Connection of the air duct to the exhaust flange with a clamp.
- Wall mounting with screws.
- Suitable for ceiling mounting.

Colour modifications





Red RAL 3013



Quiet 100/125/150 Vintage



Ouiet 100/125/150 Chrome



Ouiet 100/125/150 **Black Sapphire**

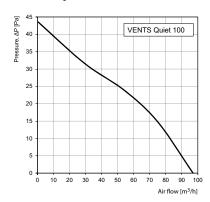


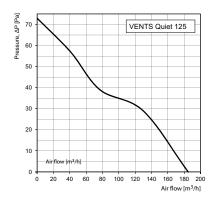
Technical data

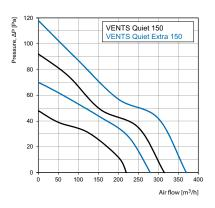
Model	Speed	Frequency [Hz]	Voltage [V]	Power Consump- tion [W]	Current [A]	Maximum air capacity [m³/h]	Sound Pressure Level [dBA]*	Weight [kg]	IP
VENTS Quiet 100 VENTS Quiet 100 (220 V/60 Hz)	-	50 60	220-240 220	7.5	0.049	97	25	0.55	
VENTS Quiet 125 VENTS Quiet 125 (220 V/60 Hz)	-	50 60	220-240 220	17	0.11	185	32	0.78	IP45
VENTS Quiet 150	max. min.	50/60	220-240	19 17	0.09 0.08	315 220	33 28	1.33	ID4E
VENTS Quiet Extra 150	max. min.	50/60	220-240	22 19	0.1 0.09	370 280	38 32	1.33	IP45

^{*}Sound pressure level measured in free space at a distance of 3 meters from the fan.

Aerodynamic characteristics

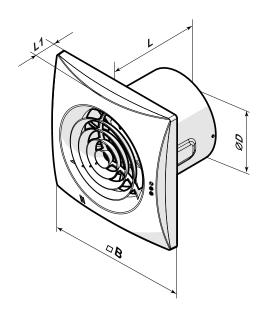






Overall dimensions

Model	Dimensions [mm]							
Model	ØD	В	L	L1				
VENTS Quiet 100	99	158	81	26				
VENTS Quiet 125	123.5	182	91	27				
VENTS Quiet 150	147.5	214	111	32				
VENTS Quiet Extra 150	147.5	214	111	32				



Certificates