www.ventilation-system.com

MV 250 J Series



Application

- Decoration of supply and exhaust vents of public, residential and industrial ventilation systems.
- External wall mounting.

Design

- Made of quality and durable plastic.
- Multi-element structure.
- Fitted with louvre shutters for back flow prevention.
- Screw fixing.

Colour modifications



Modifications

MV 250 J – basic model with gravity louvre shutters (J)



- Exhaust grille for wall mounting.
- Fitted with louvre shutters for back flow prevention.



MV 250/150 VJ, MV 250/200 VJ – models with a round flange and louvre shutters



- Fitted with a round connecting flange for mounting with Ø 150 mm (MV 250/150 VJ) or Ø 200 mm (MV 250/200 VJ) air ducts.
- Fitted with louvre shutters for back flow prevention.



MV 250 VJD – model with four-element flange and louvre shutters



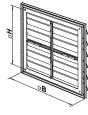
- Equipped with four-element connecting flange with adjustable diameter for connection to Ø 100-150 mm round air duct.
- Fitted with louvre shutters.

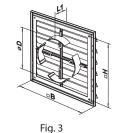


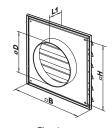
Overall dimensions

	Model	Dimensions [mm]						
		□В	□H	D	L	L1	Air pass, [m²]	Fig. no.
	MV 250 J	250	214	-	15	-	0.0177-0.056	1, 2
	MV 250 VJD	250	214	100-150	15	41	0.0177-0.056	1, 3
	MV 250/150 VJ	250	214	150	15	41	0.0177-0.056	1, 4
	MV 250/200 VJ	250	214	200	15	41	0.0177-0.056	1, 5









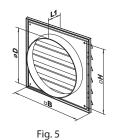


Fig. 2

Fig. 4

201