













Series Stream

Mixed-flow inline fans in sound-insulated casings

- Sound insulation
- Motor type: AC
- Impeller type: Mixed-flow
- Casing material: Plastic
- Timer: Turn off timer
- Control: Built-in speed controller



Lineup	Connected air duct size, mm	Rated power, W	Maximum airflow, m ³ /h	Timer	Temperature sensor	Cable with mains plug
 Stream 100/125	125	21	320			
 Stream 100/125 T	125	21	320	✓		
 Stream 100/125 Un	125	21	320		✓	
 Stream 100/125 R	125	21	320			✓
 Stream 100/125 V	125	21	320			
 Stream 100/125 P	125	21	320			

 Stream 150/160	160/150	51	540			
 Stream 150/160 T	160/150	51	540	✓		
 Stream 150/160 Un	160/150	51	540		✓	
 Stream 150/160 R	160/150	51	540			✓
 Stream 150/160 V	160/150	51	540			
 Stream 150/160 P	160/150	51	540			