# MV 101 Series



#### Application

- Decoration of supply and exhaust vents of public, residential and industrial ventilation systems.
- Used for correct air flow distribution in premises.
- Wall or ceiling mounting.

#### Design

- Made of quality and durable plastic.
- Multi-element structure. The internal part is fixed to the base with latches for easy cleaning without dismantling.
- Screw fixing.
- The grille has straight vanes to increase air pass.

#### Colour modifications



#### Modifications

#### MV 101 – basic modification



- Wall or ceiling mounting
- MV 101 s model with a protecting insect screen.



# MV 101 R - model with an air flow regulator (R)



- Equipped with a movable flap for air flow regulation.
- Air pass is regulated with a tilt wand or pull cords.
- MV 101 Rs model with air flow regulator and a protecting insect screen.



# MV 101 V - model with a round flange (V)



- ▶ Fitted with a round connecting flange for mounting with Ø 100 mm air duct.
- Suitable for direct mounting with VENTS VKO 100 fan.
- MV 101 Vs model with a round flange and a protecting insect screen.





# MV 101 VR – model with a round flange and air flow regulator (VR)



- Fitted with a round connecting flange for mounting with Ø100 mm air duct.
- Equipped with a movable flap for air flow regulation.
- Air pass is regulated with a tilt wand or pull cords.
- Suitable for direct mounting with VENTS VKO 100 fan.
- MV 101 VRs model with a round flange, air flow regulator and a protecting insect screen.



# MV 101 VU - model with a multi-section flange (VU)



- Equipped with a multi-section connecting flange for mounting with Ø 100, 125 mm or 55x110 mm air duct.
- MV 101 VUs model with a multi-section flange and a protecting insect screen.



# MV 101 VUR – model with a multi-section flange and air flow regulator (VUR)

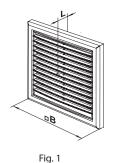


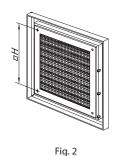
- $\bullet$  Equipped with a multi-section connecting flange for mounting with Ø 100, 125 mm or 55x110 mm air duct.
- Equipped with a movable flap for air flow regulation.
- Air pass is regulated with a tilt wand or pull cords.
- MV 101 VURs model with a multi-section flange, air flow regulator and a protecting insect screen.

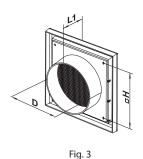


# Overall dimensions

Model	Dimensions [mm]						
	□В	□H	L	L1	Flange (D)	Air pass, [m²]	Fig. no.
MV 101	154	110	19	_	-	0.0089	1, 2
MV 101 R	154	110	19	-	-	0.005	1, 2
MV 101 V	154	110	19	49	100	0.0079	1, 3
MV 101 VR	154	110	19	49	100	0.0044	1, 3
MV 101 VU	154	110	19	43	100, 125, 55x110	0.0089	1, 4
MV 101 VUR	154	110	19	43	100, 125, 55x110	0.005	1, 4







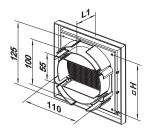


Fig. 4