VENTS LD Fresh time Series



Axial fans for exhaust ventilation with a built-in clock and capacity up to 310 m³/h

Application

- Continuous or periodic exhaust ventilation of bathroom, showers, kitchens and other utility spaces
- Ventilation shaft mounting or duct connection.
- Low to medium air flow motion for short distances at low air resistance.
- Compatible with Ø 100, 125, 150 mm air ducts.

Design

- A battery-powered quartz clock is built into the fan casing.
- Both Arabic and Roman hour plates are available on the front panel.
- Modern design and aesthetic look.
- The casing and the impeller are made of highquality durable ABS plastic, UV resistant.
- The intellectual impeller design makes the fan efficiency high and the service life long.
- Protection rating IP34.

Motor

- Reliable and low-watt electric motor.
- Designed for continuous operation and requires no maintenance.
- Equipped with overheating protection.

Modifications and Options

LD Fresh time R – fan with a Roman hour plate.



LD Fresh time K - fan is equipped with a backdraft damper for back flow preventing.



LD Fresh time L - the motor is equipped with ball bearings for long service life (appr. 40 thousand hours)

and fan mounting at any angle. The bearings are maintenance-free and contain enough grease for the entire operating period.



LD Fresh time turbo - high-powered motor.



LD Fresh time 12 - modification with low-voltage motor. 12 V AC power supply.



LDT Fresh time - equipped with a regulated timer with the operating time from 2 to 30 minutes.





LDTH Fresh time equipped with a timer sensor with the operating time

from 2 to 30 minutes and a humidity sensor with the threshold value from 60 to 90 %.



LDV Fresh time – equipped with a pull cord switch.





LDVT Fresh time - equipped with a pull cord switch and a regulated timer with the

operating time adjustable from 2 to 30 minutes.







LDVTH time - equipped with a pull cord

switch, regulated timer with the operating time adjustable from 2 to 30 minutes and a humidity sensor with the operating threshold range from 60 to 90 %.

Control

Manual:

- The fan is controlled by a room light switch. It is not included in the delivery package.
- Speed control is possible through a thyristor speed controller (see Electrical Accessories). Several fans may connected to the same controller. Speed controllers can not be connected to the fans with T, TH, TP, VT, VTH modification.

- By the electronic control unit BU-1-60 (see Electrical Accessories). The control unit is supplied separately.
- By the timer **T** (the built-in turn-off delay timer enables the fan operation within 2 to 30 minutes after the fan switching off).
- By the humidity sensor and timer TH (if the humidity level in the room exceeds the sensor threshold adjustable value within 60-90 % the fan switches automatically on and operates until the humidity level drops to the standard level, after that the fan continues operating within the time period according to the timer setting, then shuts

Mounting features

- The fan is mounted directly into the ventilation shaft.
- Flexible duct application is recommended in case of remote location of the ventilation shaft. The air duct is connected to the fan exhaust flange through a clamp.
- Fixed to wall by self-tapping screws.
- For 12 V low-voltage motor fan connection to 220 V/50 Hz power mains use the step-down transformer TRF 220/12-25 that is available upon separate order.

Accessories





Grilles and hoods





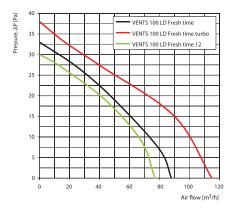


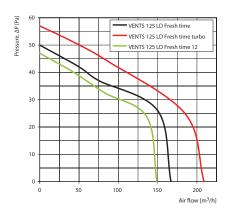


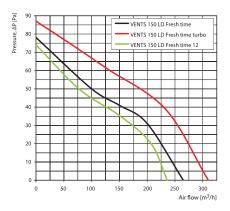


Clamps

Aerodynamic characteristics








Technical data

Model	Frequency [Hz]	Voltage [V]	Power Consumption [W]	Current [A]	R.p.m.	Maximum air flow [m³/h]	Sound Pressure Level [dBA]*	Weight [kg]
VENTS 100 LD Fresh time	50	220-240	14	0.085	2300	88	33	0.60
VENTS 100 LD Fresh time (220 V/60 Hz)	60	220	14					
VENTS 100 LD Fresh time turbo	50	220-240	16	0.1	2300	115	36	0.68
VENTS 100 LD Fresh time turbo (220 V/60 Hz)	60	220	10					
VENTS 100 LD Fresh time 12	50/60	12	14	1.5	2200	77	32	0.59
VENTS 125 LD Fresh time	50	220-240	16	0.1	2400	167	34	0.74
VENTS 125 LD Fresh time (220 V/60 Hz)	60	220	10					
VENTS 125 LD Fresh time turbo	50	220-240	24	0.105	2400	209	36	0.84
VENTS 125 LD Fresh time turbo (220 V/60 Hz)	60	220	24					
VENTS 125 LD Fresh time 12	50/60	12	16	1.7	2300	149	33	0.72
VENTS 150 LD Fresh time	50	220-240	24	0.13	2400	265	37	0.96
VENTS 150 LD Fresh time (220 V/60 Hz)	60	220	24					
VENTS 150 LD Fresh time turbo	50	220-240	20	0.13	2400	310	39	1.10
VENTS 150 LD Fresh time turbo (220 V/60 Hz)	60	220	30					
VENTS 150 LD Fresh time 12	50	12	29	2	2300	236	36	0.92

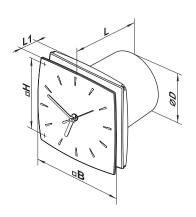
^{*}Sound pressure level measured in free space at a distance of 3 meters from the fan.

Mounting example



Overall dimensions

Model		Dimensions [mm]						
		В	Н	L	L1			
VENTS 100 LD Fresh time	100	152	120	135	40			
VENTS 125 LD Fresh time		175	140	145	44			
VENTS 150 LD Fresh time	150	205	165	164	46			



Certificates







CE III IP34 The fans meet the applicable safety and electromagnetic compatibility standards.