VENTS LD light Series



Exhaust axial decorative fans with air flow up to 310 m³/h

Application

- Continuous or periodic exhaust ventilation of bathroom, showers, kitchens and other utility spaces
- Ventilation shaft mounting or duct connection.
- Low to medium air flow motion for short distances at low air resistance.
- Compatible with Ø 100, 125 and 150 mm air ducts.





LD Light red

Design

- Modern design and original look.
- The casing and the impeller are made of highquality durable ABS plastic, UV resistant.
- Front panel edge is made of transparent plexiglass with LED illumination of various colours (blue, red, green).
- The impeller design enhances the fan efficiency and prolongs the motor service life.
- Protection rating IP34.

Motor

- Reliable motor with low energy demand.
- Designed for continuous operation and requires no maintenance.
- Equipped with overheating protection.

Modifications and options



LD Light K - the fan is equipped with a back valve to prevent air backdrafting.



LD Light L – the motor is equipped with ball bearings for long service life (appr. 40 thousand hours) and fan mounting at

any angle. The bearings are maintenance-free and contain enough grease for the entire operating period.



LD Light turbo – high-powered motor.



LD Light T - equipped with a turnoff delay timer adjustable from 2 to 30 minutes.





LD Light TH - equipped with a turn-off delay timer adjustable from 2 to 30

minutes and a humidity sensor adjustable from 60 to 90 %.



LD Light V - equipped with a pull cord switch.





LD Light VT – equipped with a pull cord switch and a turnoff delay timer adjustable

from 2 to 30 minutes.







LD Light VTH equipped with a pull cord switch, turn-off

delay timer adjustable from 2 to 30 minutes and a humidity sensor adjustable from 60 to 90 %.

Control

Manual:

- The fan is controlled with a room light switch (not included into delivery set).
- The fan is controlled with a built-in pull cord switch "V". This option is not applicable for ceiling mounting.
- Speed control is possible through a thyristor speed controller (see Electrical Accessories). Several fans may connected to the same controller. Speed controllers can not be connected to the fans with T, TH, TP, VT, VTH modification.

Automatic:

- Speed control with a an electronic control unit BU-1-60, refer the Electric accessories. The control unit is available upon separate order.
- Fan control with a turn-off delay timer "T" that enables fan running from 2 to 30 minutes after turning the fan off.
- Fan control with a humidity sensor and turnoff delay timer "TH" that enables fan switching on and running until the indoor humidity drops below the set point adjustable from 60 to 90 %and subsequent fan running within the set time before turning off.

Mounting features

- The fan is mounted directly into the ventilation
- Flexible duct connection is recommended in case of the remote ventilation shaft location. The air duct is connected to the fan exhaust flange through a clamp.
- Fixing to wall with screws.
- Suitable for ceiling mounting.

Accessories

Back valves Speed controllers

Control unit Transformer

Clamps











Grilles and hoods









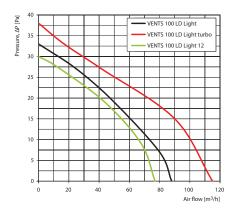


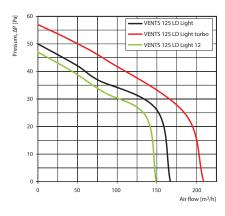


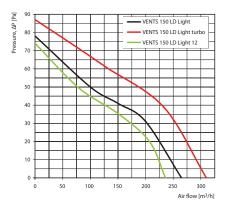




Aerodynamic characteristics







Technical data

Model	Frequency [Hz]	Voltage [V]	Power Consumption [W]	Current [A]	R.p.m.	Maximum air flow [m³/h]	Sound Pressure Level [dBA]*	Weight [kg]
VENTS 100 LD Light	50	220-240	14	0.085	2300	88	33	0.73
VENTS 100 LD Light (220 V/60 Hz)	60	220	14					
VENTS 100 LD Light turbo	50	220-240	16	0.1	2300	115	36	0.81
VENTS 100 LD Light turbo (220 V/60 Hz)	60	220	10					
VENTS 125 LD Light	50	220-240	16	0.1	2400	167	34	0.89
VENTS 125 LD Light (220 V/60 Hz)	60	220	10					
VENTS 125 LD Light turbo	50	220-240	24	0.105	2400	209	36	0.99
VENTS 125 LD Light turbo (220 V/60 Hz)	60	220	24					
VENTS 150 LD Light	50	220-240	24	0.13	2400	265	37	1.14
VENTS 150 LD Light (220 V/60 Hz)	60	220	24					
VENTS 150 LD Light turbo	50	220-240	29	0.13	2400	310	39	1.28
VENTS 150 LD Light turbo (220 V/60 Hz)	60	220	29					

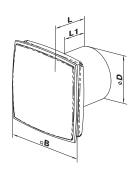
^{*}Sound pressure level measured in free space at a distance of 3 meters from the fan.

Mounting example



Overall dimensions

Model	Overa	Overall dimensions [mm]					
Model	ØD	В	L	L1			
VENTS 100 LD Light	100	160	126	96			
VENTS 125 LD Light	125	187	135	101			
VENTS 150 LD Light	150	216	154	118			



Certificates

