VENTS K Series



Axial fans for exhaust ventilation with the capacity up to 341 m³/h

Applications

- Continuous or periodic exhaust ventilation of bathroom, showers, kitchens and other utility spaces.
- Ventilation shaft mounting connection.
- Low to medium air flow motion for short distances at low air resistance.
- Compatible with Ø 100, 125 and 150 mm air ducts.

Design

- Classic design and aesthetic look.
- The casing and the impeller are made of high-quality durable ABS plastic, UV resistant.
- The intellectual impeller design makes the fan efficiency high and the service life long.
- Insect screen.
- Protection rating IP 34.

Motor

- Reliable and low-watt electric motor.
- Designed for continuous operation and requires no maintenance.
- Equipped with overheating protection.

Modifications and Options



K L – the motor is equipped with ball bearings for long service life (appr. 40 thousand hours) and fan mounting

at any angle. The bearings are maintenancefree and contain enough grease for the entire operating period.



K turbo - high-powered motor.



K 12 - modification with low-voltage motor. 12 V AC power supply.

Control

Manual:

- The fan is controlled by a room light switch. It is not included in the delivery package.
- Speed control is possible through a thyristor speed controller (see Electrical Accessories). Several fans may connected to the same controller. Speed controllers can not be connected to the fans with T, TH, TP, VT, VTH modification.

Automatic:

 By the electronic control unit BU-1-60 (see Electrical Accessories). The control unit is supplied separately.

Mounting features

- The fan is mounted directly into the ventilation shaft.
- Flexible duct application is recommended in case of remote location of the ventilation shaft. The air duct is connected to the fan exhaust flange through a clamp.
- Fixed to wall by self-tapping screws.
- Suitable for ceiling mounting.
- For 12 V low-voltage motor fan connection to 220 V / 50 Hz power mains use the step-down transformer TRF 220/12-25 that is available upon separate order.

Accessories

Air ducts









Grilles and hoods





Backdraft





Speed controllers

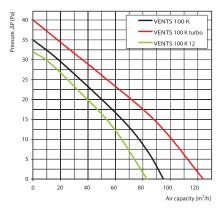


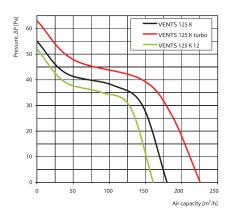


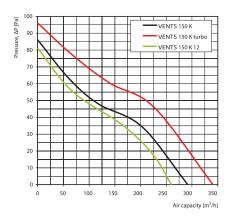
Clamps



Aerodynamic characteristics








Technical data

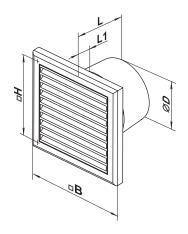
Model	Frequency [Hz]	Voltage [V]	Power Consumption [W]	Current [A]	R.p.m.	Maximum air capacity [m³/h]	Sound Pressure Level at 3 m [dB(A)]	Weight [kg]
VENTS 100 K	50/60	220-240	14	0,085	2300	95	34	0,53
VENTS 100 K turbo	50/60	220-240	16	0,1	2300	124	37	0,61
VENTS 100 K 12	50/60	12	14	1,5	2200	83	33	0,52
VENTS 125 K	50/60	220-240	16	0,1	2400	180	35	0,65
VENTS 125 K turbo	50/60	220-240	24	0,105	2400	226	37	0,72
VENTS 125 K 12	50/60	12	16	1,7	2300	161	34	0,63
VENTS 150 K	50							
VENTS 150 K (220-240 B/60 Hz)	60	220-240	24	0,13	2400	292	38	1,07
VENTS 150 K turbo	50							
VENTS 150 K turbo (220-240 B/60 Hz)	60	220-240	29	0,13	2400	341	40	1,21
VENTS 150 K 12	50							
VENTS 150 K (12 B/60 Hz)	60	12	29	2	2300	260	37	1,03

Mounting example



Overall dimensions

Model	Dimensions [mm]							
Model	ØD	В	Н	L	L1			
VENTS 100 K	100	154	110	105	15			
VENTS 125 K	125	187	142	112	15			
VENTS 150 K	150	250	214	127	15			



Certificates









The fans meet the applicable safety and electromagnetic compatibility standards.