MODULAR AIR HANDLING UNITS

ain/EVT5





2023





CONTENT

ABOUT THE COMPANY	4
SELECTION PROGRAM	6
CASING TYPES	10
SECTIONS	14
ACCESSORIES	18
CONTROL SYSTEMS	20
BUILDING MANAGEMENT SYSTEMS	21
INQUIRY FORM	23
MOLLIER DIAGRAM	25

WELCOME TO THE VENTS WORLD!







VENTS company was founded in the nineties of the XXth century.

Dynamic development of the enterprise and ongoing study of the consumer demand enabled rapid international leadership of the company in the ventilation industry.

VENTS is a powerful research and development enterprise with 2500 professionals working as a single team to ensure a full production cycle from idea to end product. The production base of the company is located at more than 60 000 m² area. It includes 16 workshops equipped under the latest international standards and each of them is comparable to a separate plant.

Modern equipment, active implementation of advanced technologies and highly automated production are the characteristic features of VENTS company.

The company undergoes rapid dynamic development; fundamental researches and effective designs in climatic equipment industry are in the focus of the company's business strategy.

The joint cooperation of the corporate design department, test laboratories and production workshops let us introduce high quality products to the market.

Special attention is paid to the manufacturing of the goods during all manufacturing stages including monitoring of the technological conditions. Technical characteristics of supplied raw materials are thoroughly checked. Quality control system which meets international standard requirements ISO 9001:2000 was implemented at the enterprise.

Environmental protection is one of the basic components of the corporate development. The technological process at the enterprise is arranged in such a way as to exclude any negative impact to the environment. To solve the global energy saving problem we develop a special climatic equipment that provides comfortable conditions for people and reduces the energy demand significantly.

Perfect quality, competitive prices, high production potential, technical capabilities and the wide product range stimulate long-term partrnership and product promotion all over the world.

The VENTS ventilation products are exported to more than 90 countries and are sold through the distribution network of 120 companies worldwide. Share of the VENTS products globally is above 10%.

VENTS is a member of high-rank international organizations, the leading HVAC experts.

Since 2008 VENTS has been a fully-featured member of HARDI Association (Heating, Air-conditioning and Refrigeration Distributors International, USA).

Since 2010 VENTS has been a participant of AMCA Association (the Air Movement and Control Association (AMCA) International, Inc.). In 2011 VENTS successfully passed tests for compliance with AMCA standards and the VENTS products were certified for the USA market.

In 2011 VENTS joined HVI (Home Ventilation Institute, USA) Association. Powerful production facilities, high automation level, active implementation of innovative technologies in the production process made VENTS a worldwide ventilation leader.

We manufacture our products with respect to unique geographical, climatic, technical features of each country and do our best to fulfill the client's wishes anywhere anytime.

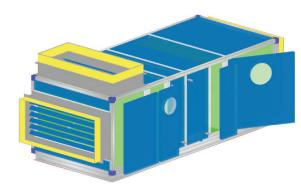


VENTS AHU SELECTION PROGRAM

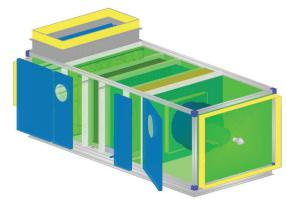
Advantages of the program:

Flexible system designed to create commercial offers with a maximum accordance to the customer requirements.

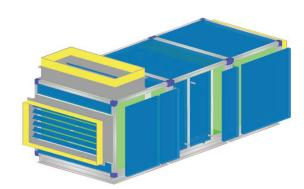
High flexibility allows creation of a non-standard arrangement of sections. Design optimization: unit can be arranged as a single block or in separate sections. Overall sizes of each section can be manually adjusted.



Example of an air extract unit arrangement with a mixing chamber



Combined units construction or



Separate units construction

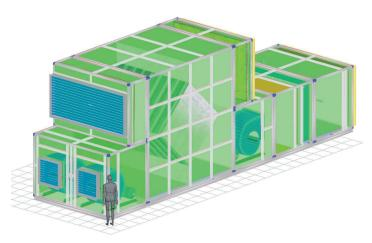
Non standard sizes available upon request.

Selection of functional elements, such as heat exchangers, filters, fans, standby motors, etc. is available.

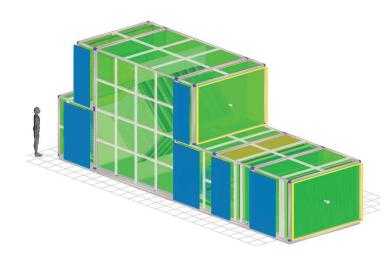
Detailed technical description of selected units including fan curves and processes representation on Mollier diagram.

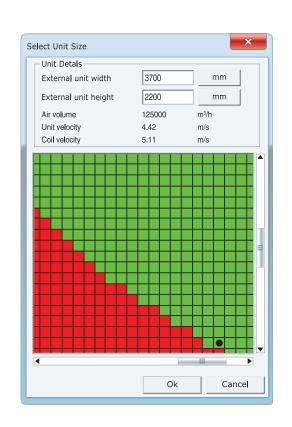
Integration with CAD-system allows to generate a set of design documentation for automated manufacturing.

Drawing layouts of units and sections in .dwg, .dxf, .pdf format



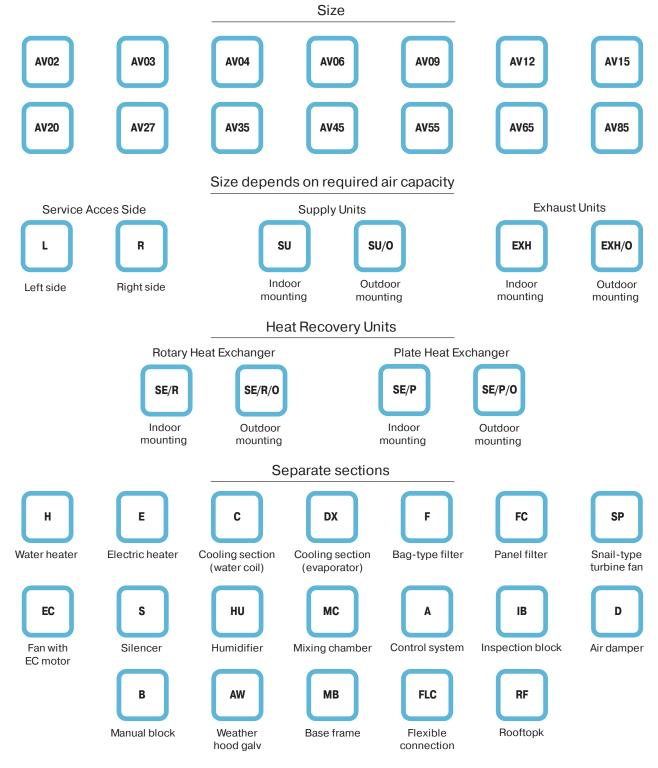
14 standard sizes
With performance range from 1500m³/hour to 128000m³/hour







UNIT DESIGNATION



Unit's designation example

AV 09 L/SE/P/O-H-C-S

A heat recovery unit for outdoor mounting equipped with plate heat exchanger, water heater, cooling section and silancer

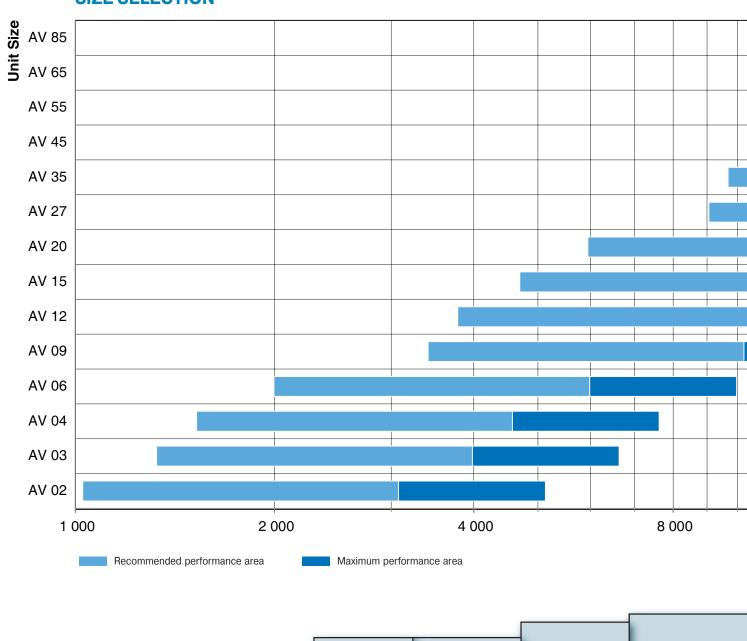
Total capacity: 9000 m³/h. Service access side: left.

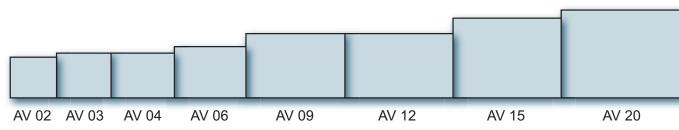
AV 15 R/SU/O-FC-E-D-S-A

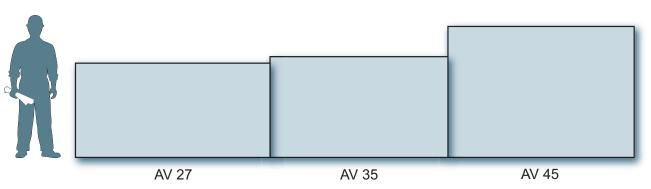
Air supply unit for outdoor mounting equipped with a panel filter, electric heater, cooling section and silencer supplied with control system. Total capacity: 15000 m³/h. Service access side: right.

SELECTION PROGRAM

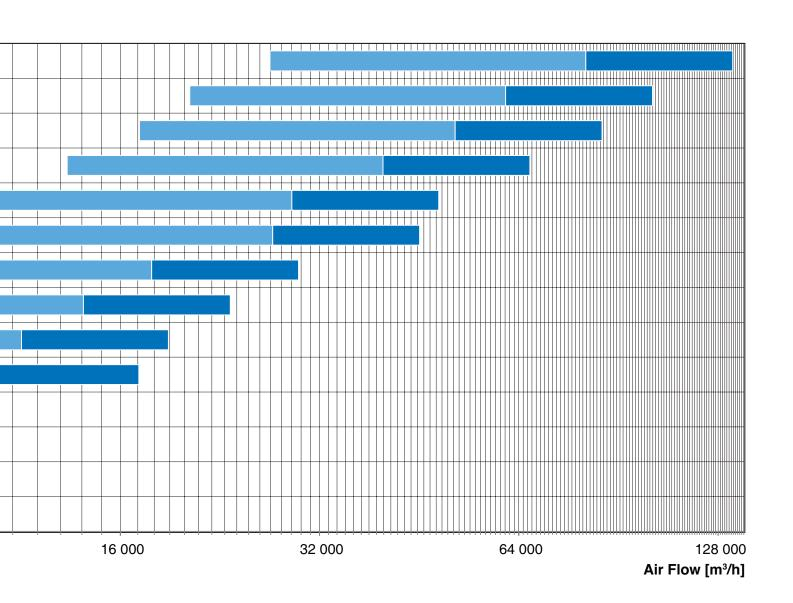
SIZE SELECTION



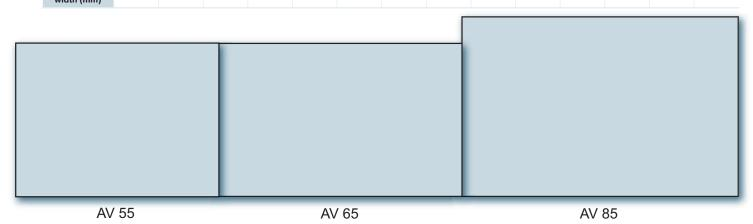








Unit size	AV 02	AV 03	AV 04	AV 06	AV 09	AV 12	AV 15	AV 20	AV 27	AV 35	AV 45	AV 55	AV 65	AV 85
Nominal air flow m³/h	2000	3000	4000	6000	9000	12000	15000	20000	27000	35000	45000	55000	65000	85000
Cross section hight (mm)	500	550	550	630	790	790	980	1080	1160	1240	1612	1900	1892	2200
Cross section	570	670	770	880	1200	1330	1330	1530	2170	2170	2292	2500	2992	3400



9

CASING TYPES

Unit casing provides thermal and sound insulation, as well as durability and protection from external influence.

AirVENTS series are available in several types of casing, general properties of which are:

- ☐ High Mechanical strength.
- Corrosion Resistance.
- ☐ Thermal insulation.
- ☐ Protection from thermal bridges.

Increased fire resistance, high quality insulation materials. Mineral wool basalt fiber insulation with 90 kg/m³ density. Unlike other types of insulating materials, this material is completely non-flammable and environmentally friendly.

AirVents series are available in several types of casing

FRAME DESIGN*







Blauberg Ventilatoren participates in the ECP programme for Air Handing Units.
Check on-going validity of certificate: www.euruvent-certification.com.



■ Frame design*

The classic casing design is based on aluminum profile frame, joined by means of cast corners, provides high durability of the unit. Different frame thickness should be used considering the table below:

Frame Type	Recommended area of performance	Aluminum profile thickness	Thermal insula- tion thickness		
50-50	20000-45000 m ³ /h	50 mm	50 mm		
70-50	more than 45000 m ³ /h	70 mm	50 mm		

Casing panels are made of steel sheets with a layer of thermal and acoustic insulation from mineral wool.

Casing panel material varies depending on unit application:

Outer panel surface material:

- ☐ Zinc-aluminium coating (standard)
- ☐ Galvanized steel with polymeric coating (high corrosion resistance)
- ☐ Galvanized steel (for internal execution units)

Inner panel surface material:

- ☐ Zinc-aluminium coating (standard)
- ☐ Stainless steel (for units in hygienic design)
- Galvanized steel



Classic unit design with 50 mm zink-aluminum panels in 50 mm frame with cast aluminum corners

EXTERNAL REALIZATION:

- ☐ The unit is additionally protected against atmospheric precipitation.
- Weather protection hoods are provided at the inlet and outlet air pipes.
- ☐ Air damper actuators are supplied with protective visors.
- ☐ Flat or gable roof.
- ☐ An inspection window is supplied with a protective grille.
- ☐ The visor length is 300 mm.
- ☐ All joints are sealed.
- ☐ All these elements protect the unit against external influence of
- water, send, leaves, etc.



CASING TYPES



Blauberg Ventilatoren participates in the ECP programme for Air Handing Units.
Check on-going validity of certificate: www.euruvent-certification.com.

■ Frameless units – approved Eurovent

Frameless design casing system excludes thermal brigdes, usuall for aluminum or steel frame. This significantly increases thermal resistance and reduces heat loss, especially for outdoor installation. It also prevents condensation on the surface when air cooling is on.

Casing panels made of sheet steel with a layer of 40 mm thermal and acoustic insulation from mineral wool.

Casing material varies depending on unit application:

Outer panel surface material:

- ☐ Zinc-aluminium coating (standard)
- ☐ Galvanized steel with polymeric coating (high corrosion resistance)
- ☐ Galvanized steel (for internal execution units)

Inner panel surface material:

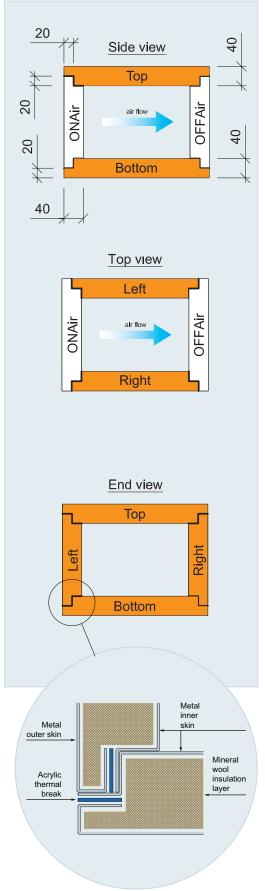
- ☐ Zinc aluminium (Standard)
- ☐ Galvanized steel with polymeric coating
- Galvanized steel

Benefits of frameless casing:

- Better thermal resistance. Class T3, according to EN 1886.
- ☐ Protection from thermal bridges. Class TB4, according to EN 1886.
- ☐ Higher mechanical strength. Class D1, according to EN 1886.
- ☐ Minimizing air leakage. Class L1, according to EN 1886.
- ☐ Lower weight of the unit.
- ☐ Suitable for outdoor installation.



Frameless unite close up



Frameless casing connection




Blauberg Ventilatoren participates in the ECP programme for Air Handing Units. Check on-going validity of certificate: www.euruvent-certification.com.



For both classic and frameless unit casing there are several types of base frame avaliable.

Туре	Application (approximately):
Adjustable legs made of 2 mm thick galvanized steel	Single-deck units with air capacity up to 20000 m³/h, or double-deck units – up to 15000 m³/h
Solid base frame made of 2 mm thick galvanized steel	Single-deck units with air capacity up to 35000 m 3 /h, or double-deck units – up to 25000 m 3 /h
Solid base frame made of 3 mm thick painted galvanized steel	For unit performance up to 50000 m³/h
Solid base frame made of 4 mmthick painted galvanized steel	For unit performance up to 128000 m ³ /h





Solid base frame Adjustable legs

SECTIONS



Fan section types:

- ☐ Plug fan with asynchronous motor (standard)
- ☐ Plug fan with electronically commutated motor (EC motor)
- Belt driven fan in spiral casing
- ☐ Fan sections are equipped with inspection window.

Plug fan

Plug fans are used in case of low or medium air performance and pressure. Direct driven motor and backward curved impeller ensures high performance, reliability and easy maintenance due to the absence of belt drive.

The impeller is made of high-strength composite material or sheet steel with protective polymer coating.

For correct fan operation, soft start, active thermal protection and smooth speed control, it is recommended to use variable frequency drive. It can be supplied loose or mounted inside the fan section as an option.

Motor and impeller are isolated from section housing with rubber antivibration mounts and flexible duct connectors.

The engine complies with energy efficiency classes IE1, IE2, and IE3, depending on the project requirements.

As an option fan can be provided in EX-proof execution.





Plug fans with electronically commutated motors (EC motor)

Plug fans with the EC motors are used for projects that require high energy efficiency. The advantages of this type of fan are: extremely low power consumption at any speed, no need for external speed control and compact size due to motor with external rotor.



Sound attenuators:

Silencer unit consists of easily removable sound-absorbing 100 mm thick panels, with the length of 600 mm or 1200 mm. Noise absorption in accordance to ISO 7235.

Sound absorbing panels have two types of execution: pointed with reduced resistance and rectangular with a larger area of absorption. Panels are made of high density mineral wool with protection felt

The distance between the plates:

- 100 mm (standard);
- 150 mm lower air pressure drop;
- □ 75 mm increased noise reduction.



Air filters

Units include the following filter elements:

- ☐ Panel-type pre filters, G3, and G4 class, in accordance to EN779. Filter depth 50 mm. Reinforced with steel mesh. Panel frame made of galvanized steel.
- ☐ Bag Filters with pocket depth of 300 and 600 mm, G3, G4, F5 (M5), F7 or F9 class in accordance to EN779.
- ☐ High Efficiency Filters: EPA filters (E10-E11) and HEPA filter classes H12-H14, in accordance with EN1822.
- A filter based on active carbon is used for absorption of substances, that can not be caught by other types of filters (like odors, gases and pairs of toxic substances).

All filters have easily removable cassettes that can quickly and easily be replaced.

In the case of two stages of filtration, unit contains a compact section in which panel and bag filters are installed close to each other.



Electric heater

Section consists of electric tubular heating elements (heaters) with spiral fins with heating capacity of 5 kW each. Heating elements in the required amount are set in a removable cassette frame of galvanized steel. Heaters are protected from overheating by thermal switches with automatic reset at 50 $^{\circ}$ C and with a manual reset to + 90 $^{\circ}$ C. Heaters are grouped in «triangle» scheme, three heaters in each group. Groups of heaters are then connected in parallel into 380 V power supply network.

Option:

Unit with built-in electric heater triac controller allows keeping the supply air temperature on a set level with accuracy of \pm 1 °C.

Recommended accessories:

Fan Pressure switch DTV 500 - additional protection from overheating in case of low air flow. The sensor can be pre-mounted inside unit, or supplied loose as a separate item.

External Triac controller RNS - provides smooth control for heaters up to 75 kW (25 kW triac + two steps to 25 kW).



Heat exchanger complies with EN 13053, EN 1216
Unit consists of copper tubes with aluminum finning.
Section is equipped with a removable drain pan.
For water or glycol mixtures up to 50% glycol concentration.
Maximum working pressure of the cooling medium is up to 16 bar (1.6 MPa).

Drain and air bleeder valves are provided for each coil.


Recommended accessories:

Three-way valve with electric actuator.



Complies with EN 13053, EN 1216
Copper tubes with aluminum finning.
Section is equipped with a removable drain pan made of stainless steel.
For refrigerants R22, R407, R410A, and others.

Drain and air bleeder valves are provided for each coil.



LPHW heating coil

All heaters comply with standards EN 13053, EN 1216. Heat exchanger consists of copper tubes with aluminum finning.

Maximum temperature of heating fluid: 150 °C.

For water or glycol mixtures up to 50% glycol concentration.

Maximum working pressure of the heat transfer fluid is up to 16 bar (1.6 MPa).

Drain and air bleeder valves are provided for each coil.

Recommended accessories:

Thermostat F3000 protects the heater from freezing. The thermostat can be pre-mounted on the coil, or supplied as a separate item. Mixing set USWK.





Rotary heat exchanger

A rotary heat exchanger is a rotary honeycomb matrix with layers of aluminum ribbon, which is slowly rotated within the supply and exhaust air streams. As the wheel rotates, heat is picked up from the exhaust air stream in one half of the rotation and given up to the fresh air stream in the other half of the rotation. Thus waste heat energy from the exhaust air stream is transferred to the matrix material and then from the matrix material to the fresh air stream, raising the temperature of the supply air

The advantages of a rotary regenerator are: high efficiency, keeping comfortable humidity and low risk of frosting.

Rotary regenerators in AirVents units made of two types:

- ☐ Condensation type (standard);
- ☐ Enthalpy type. The additional hygroscopic coating is applied on tape, which provides additional moisture transfer from one stream to another. This feature is especially useful when using a rotor in the summer in conjunction with the air conditioning system.





Plate heat exchanger

Heat exchanger where heat is transferred from the flow of exhaust air to the incoming air from the street.

Heat exchanger is made of profiled aluminum plates, packed with elastic heat-resistant sealant. The sealing provides a reliable separation of the supply and exhaust air, eliminating internal flows, and not allowing moisture, dirt, odors and microorganisms transfer between streams.

To avoid frosting heat exchanger provides active protection by means of the bypass channel.

Drain pan is installed under the heat exchanger.

ACCESSORIES











Air dampers

Louver made of aluminum profile.

The dampers can be mounted inside, or outside of the section. The frame around the perimeter of the damper is made of galvanized steel.

Rotating mechanism – cog wheels made of polycarbonate, mounted inside the frame, protected from external environment conditions. Square rod for automatic actuator. Two rods installed if damper height is more than 1200 mm. Air tightness class 3 according to EN 1751.

Option: «Northern» execution

For the regions with the outside air temperature below -40°C provided an electric heater between the blades. Heater protects blades and cogs from icing.

Recommended accessories: BELIMO electric actuators:

- ON/OFF, or proportional 0 to 100% by 0 ... 10V signal from the automation system.
- Actuator with spring return closes the damper when power supply is off.

Flexible anti-vibration insert

Flexible connectors are two flanges interconnected by antvibration material. The inserts are made of galvanized steel and polyethylene tape reinforced with polyamide textile cloth.

Apply:

In unit and air ducts connections to reduce vibration in the air ducts.

Outdoor version

Additional protection from precipitation is applied to unit construction in case of outdoor execution.

- ☐ Weather hoods on the air inlets and outlets
- ☐ Protective covers for air damper actuators
- ☐ Flat or twin pitched roof

Protects the unit from external influences: water, sand, leaves, others. Visor is equipped with a protective grid. Hood length is 300 mm. All joints are sealed.

Electric heater controller RNS

Triac controller provides smooth regulation of electric coils heating power.

Pressure switch DTV 500

Pressure differential switch indicates an error in case of clogging of air filters, breaking of belts in centrifugal fans, low air flow through electric heaters, etc.

Thermal switch F3000

Duct thermostat indicates the threat of fluid freezing in water coils.





Variable frequency drive

Danfoss inverters provide smooth regulation, soft start, and active overheating protection of asynchronous fan motors.

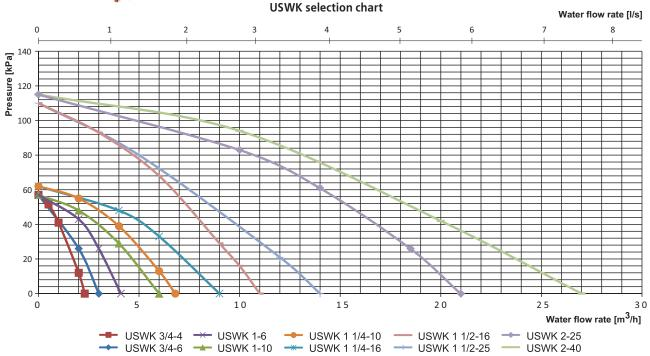
Inverter can be supplied loose or mounted inside the fan section.

It is recommended to use VFD for both belt driven and direct driven plug fans.



Water mixing set USWK

USWK controls power of water heating and cooling coils by regulating the temperature of water on coil inlet. USWK consists of 3-way valve with modulating 0-10V actuator and circulation pump.



Technical data:

	USWK 3/4-4	USWK 3/4-6	USWK 1-6	USWK 1-10	USWK 1 ^{1/4} –10	USWK 1 1/4-16	USWK 1 ^{1/2} –16	USWK 1 ^{1/2} -25	USWK 2-25	USWK 2-40
Circulation pump	DAB VA65/ 180		DAB A50/ 180XM		DAB A56/ 180XM		DAB BPH 120/ 250.40M		DAB BPH 120/ 280.50T	
Three-way valve with electric actuator	Belimo R317	Belimo R318	Belimo R322	Belimo R323	Belimo R329	Belimo R331	Belimo R338	Belimo R339G	Belimo R348	Belimo R349G
Three-way valve actuator			Belimo LR24A-SR				Belimo NR24A-SR	Belimo SR24A-SR	Belimo NR24A-SR	Belimo SR24A-SR
Connection			Thread				Flange			
Three-way valve nominal diameter	DN 20	DN 20	DN 25	DN 25	DN 32	DN 32	DN 40	DN 40	DN 50	DN 50
Three-way valve K_{vs}	4	6.3	6.3	10	10	16	16	25	25	40

CONTROL SYSTEM



Control system

AirVENTS control system provides maximum reliability, easy operation and installation.

Control system is available in three versions:

- ☐ Control block in plastic casing, with external fan VFD and electric heater control;
- ☐ Control block in metal casing. Fan speed and triac electric heater controllers (if included) are installed inside the switchboard;
- ☐ Plug-and-play unit with all control elements pre-mounted inside the unit.

Control block provides (depending on model) the following functions:

- Power supply of all the unit elements.
- ☐ Active overload protection.
- Operation and error light signals.
- ☐ Start and stop of the system.
- Water or electric heater control. The system includes the necessary external and supply air temperature sensors, water (glycol) heater frosting protection sensors, electric heater overheating protection (safety and emergency thermostats).
- ☐ Air blowing of electric heaters, water coils pre-heating during cold season.
- ☐ Water cooling coil mixing valve or condenser unit block control.
- ☐ Smooth bypass valve control of a plate heat exchanger (active frosting protection).
- Air damper actuator control.
- ☐ Smooth rotary heat exchanger VFD control.
- ☐ Air filters clogging alarm.
- ☐ Fan capacity control:
 - Smooth regulation, by VFD, which provide soft start, fan stop and overheating protection;
 - Stair-step regulation, by an autotransformer;
 - · Without regulation.
- Demand controlled ventilation, by CO₂, temperature, RH level sensors, etc.
- Daily and weekly schedule.
- ☐ Air ventilation system shut-down on the fire alarm signal.
- ☐ Integration into building management systems through installation of one more interface unit.



■ Plug-and-play unit: full electric wiring:

Additional option – full electric wiring include:

- ☐ Installation of air damper actuators
- ☐ Installation and adjustment of pressure switches in filter sections.
- ☐ Installation and adjustment of thermostats and sensors on water heating coils;
- ☐ Installation of rotary heat exchanger VFD;
- ☐ Installation of bypass damper actuators on plate heat exchangers;
- ☐ Mounting triac controls on electric heaters;
- ☐ Installation and adjustment of fan VFD;
- ☐ Installation and adjustment of all temperature and humidity sensors inside the unit;
- ☐ Installation of control block with programmable controller inside the unit, or routing all electric contacts into a single contact block for simple connection to external control block (depending on customers needs).

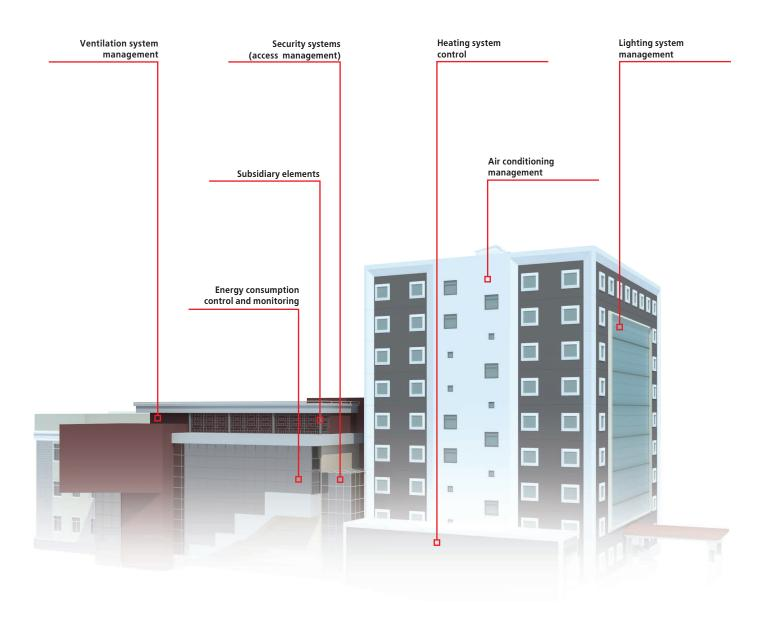
Plug-and-play option implies the possibility of shipment in separate blocks. In this case intermediate contact blocks are installed in places where blocks are joined.

■ Building Management Systems

AirVENTS units control system can be easily integrated into building management systems (SCADA, BMS, «smart house»). All the information processed by a programmable logic controller, is easily accessible via standard communication protocols:

- MODBUS TCP
- LON WORKS

Any other protocol can be used according to customer's choice and project requirements.



INQUIRY FORM

INQUIRY FORM

Air handling units (AHU) are rather complicated pieces of equipment to specify and order, because a vast array of choices is available, and because there is no single- number identifier (e.g., a «20 000m³/h unit») that adequately describes desired product.

The selection of the unit you need can be done by one of two options:

- ☐ Use VENTS Ahu Selection program and send us the data file;
- ☐ Fill up and send us inquiry form.

In addition to size and type, in order to give you the optimal solution, our engineers must properly determine an air-handling unit's required supply air temperature and volume; outside air temperatures in summer and winter; air filtration rate; heating and cooling air capacities; humidification and dehumidification capacities; supply and exhaust air volume requirements; and required pressure capabilities of the fan(s). The more detailed information we receive- the better solution we can offer for your individual request.

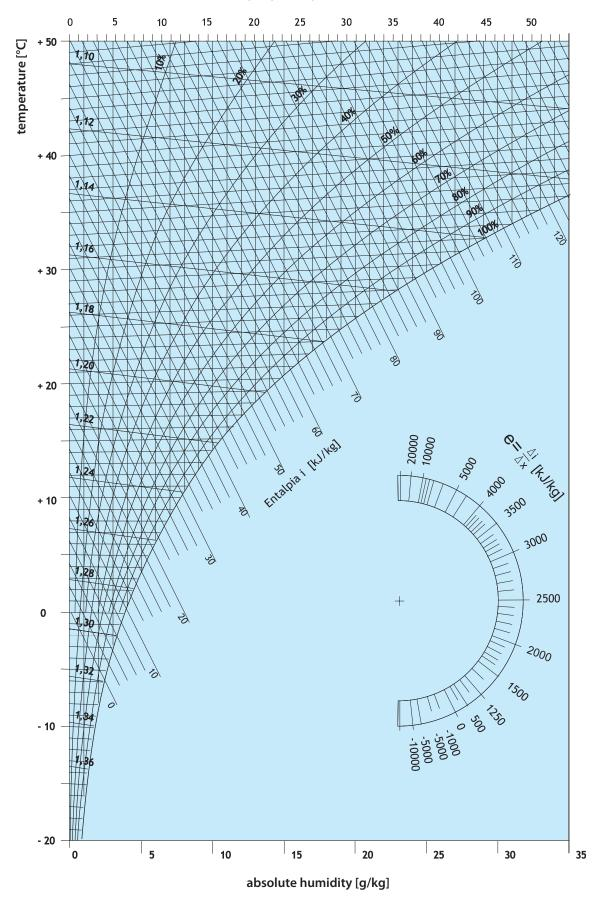


AirVENT	'S technical spec	cification data sheet	
Company	/	/BuildingTell	
Contact p	person	E-mail:	
Tell		<u>w</u>	ww.vents.ua
E-mail		т п	20
General			
Unit:	Exhaust	Supply Supply & exhaust Supply & exhaust with heat re	ecovery
Mountin	g: Outdoor	Indoor Access side: Left Right	
Supply &	k exhaust parts:	Lineary Side by side One on other	
Capacity	y and pressure	Supply Exhaust	
Capacity		m³/hour m³/r	nour
	(system resistance		
Air parar	· ·	Winter Summer	
Supply		perature and relative humidity°C %°C	%
		temperature and relative humidity°C%°C	
Exhaust		erature and relative humidity°C %°C	····· %
Exilausi	•	•	
Soctions	required	perature and relative humidity°C %°C	····. %
_			- · · ·
	Fan	Belt - driven	Plug fan
\otimes	Filter	Supply G4 F7 Other	
		Exhaust G4 F7 Other	
	Heater	Air temp before / after heater °C/ °C	
(+)	Electric		
	Mixing set		
	Cooling section		
	Freon		
	Mixing set		
Heat r	ecovery section		°C
	Plates		%
	Rotor	Efficiency	
		Supply	
	Silencer	1200 mm long; other	
		Exhaust	
	Air damper	Supply Exhaust	
		Sirculating air %	
	Mixing		
	section		
Accesso	ories: Fle	lexible connection (inlet) Flexible connection (outlet) Mounting ba	ase trame
Controll	system		
Addition	al information:		



MOLLIER DIARGAM

vapor partial pressure [mbar]




NOTES



ventilation systems www.ventilation-system.com









VENTS reserves the rights to modify any of its products' features, designs, components and specifications at any time and without notice to maintain the development and quality of manufactured goods.

2023-05





