# **VENTS M** Series



Axial fans for exhaust ventilation with the capacity up to 345 m<sup>3</sup>/h

## Application

- Continuous or periodic exhaust ventilation of bathroom, showers, kitchens and other utility spaces
- Ventilation shaft mounting or duct connection
- Low to medium air flow motion for short distances at low air resistance.
- Compatible with Ø 100, 125 and 150 mm air ducts.

#### Design

- Modern design and aesthetic look.
- The casing and the impeller are made of highquality durable ABS plastic, UV resistant.
- The intellectual impeller design makes the fan efficiency high and the service life long.
- Protection rating IP34.

#### Motor

- Reliable and low-watt electric motor.
- Designed for continuous operation and requires no maintenance.
- Equipped with overheating protection.

## **Modifications and Options**



**M** K – fan is equipped with a backdraft damper for back flow preventing.



M L - the motor is equipped with ball bearings for long service life (appr. 40 thousand hours) and fan mounting at

any angle. The bearings are maintenance-free and contain enough grease for the entire operating period.



M turbo - high-powered motor.



M press - 5-blade low-noise impeller with improved aerodynamics for higher fan capacity.



M 12 - modification with low-voltage motor. 12 V AC power supply.



MT – equipped with a regulated timer with the operating time from 2 to 30 minutes.





MTH - equipped with a timer with the operating time from 2 to 30 minutes and a humidity sensor with the threshold value from 60 to 90 %.



MV - equipped with a pull cord switch.





MVT - equipped with a pull cord switch and a regulated timer with the operating time

adjustable from 2 to 30 minutes







MVTH - equipped with a pull cord switch, regulated

timer with the operating time adjustable from 2 to 30 minutes and a humidity sensor with the operating threshold range from 60 to 90 %.





MTP - equipped with a regulated timer and a motion sensor with the sensitivity

area from 1 to 4 m and the detection angle up to 100°.

#### Control

#### Manual:

- The fan is controlled by a room light switch. It is not included in the delivery package.
- The fan is controlled by the built-in pull cord switch V. Not applied in case of ceiling mounting.
- Speed control is possible through a thyristor speed controller (see Electrical Accessories). Several fans may connected to the same controller. Speed controllers can not be connected to the fans with T, TH, TP, VT, VTH modification.

#### Automatic:

- By the electronic control unit BU-1-60 (see Electrical Accessories). The control unit is supplied separately.
- By the timer **T** (the built-in turn-off delay timer enables the fan operation within 2 to 30 minutes after the fan switching off).
- By the humidity sensor and timer TH (if the humidity level in the room exceeds the sensor threshold adjustable value within 60-90 % the fan switches automatically on and operates until the humidity level drops to the standard level, after that the fan continues operating within the time period according to the timer setting, then shuts
- By the motion sensor and the timer **TP** (in case of motion detection the fan switches automatically on and operates within the set time period from 2 to 30 minutes. The motion sensitivity area is up to 4 meters and the maximum detection angle is 100°).

## Mounting features

- The fan is mounted directly into the ventilation shaft or used for ceiling mounting with the connection to the duct.
- Flexible duct application is recommended in case of remote location of the ventilation shaft. The air duct is connected to the fan exhaust flange through a clamp.
- Fixed to wall by self-tapping screws.
- For 12 V low-voltage motor fan connection to 220 V/50 Hz power mains use the step-down transformer TRF 220/12-25 that is available upon separate order.











Grilles and hoods







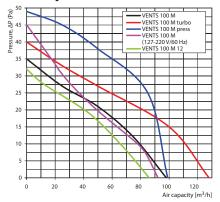


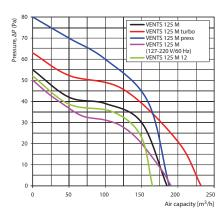


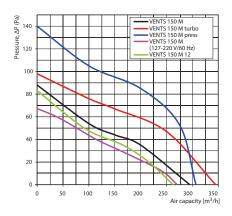
Clamps



# Aerodynamic characteristics







### Technical data

e Technical data								
Model	Frequency [Hz]	Voltage [V]	Power Consumption [W]	Current [A]	R.p.m.	Maximum air flow [m³/h]	Sound Pressure Level at 3 m [dBA]	Weight [kg]
VENTS 100 M	50/60	220-240	14	0.085	2300	98	34	0.55
VENTS 100 M turbo	50/60	220-240	16	0.1	2300	128	37	0.57
VENTS 100 M press	50/60	220-240	16	0.1	2300	99	37	0.65
VENTS 100 M (127-220 V/60 Hz)	60	127 220	10 9	0.115 0.054	2500	92	34	0.55
VENTS 100 M 12	50/60	12	14	1.5	2200	86	33	0.50
VENTS 125 M	50/60	220-240	16	0.1	2400	185	35	0.70
VENTS 125 M turbo	50/60	220-240	22	0.105	2400	232	37	0.72
VENTS 125 M press	50/60	220-240	22	0.105	2400	188	39	0.81
VENTS 125 M (127-220 V/60 Hz)	60	127 220	16 15	0.119 0.102	2400	190	36	0.70
VENTS 125 M 12	50/60	12	16	1.7	2300	165	34	0.70
VENTS 150 M	50		24	0.13	2400	295	39	0.89
VENTS 150 M (220-240 V/60 Hz)	60	220-240						
VENTS 150 M turbo	50		29	0.13	2400	345	41	0.93
VENTS 150 M turbo (220-240 V/60 Hz)	60	220-240						
VENTS 150 M press	50							
VENTS 150 M press (220-240 V/60 Hz)	60	220-240	29	0.13	2400	307	41	0.99
VENTS 150 M (127-220 V/60 Hz)	60	127	25	0.175	2350	270	39	0.89
		220	25	0.338	2330	270	39	0.09
VENTS 150 M 12	50							
VENTS 150 M (12 V/60 Hz)	60	12	29	2	2300	263	38	0.89

# Mounting example



**M** fan kitchen ventilation example

# Certificates



The fans meet the applicable safety and electromagnetic compatibility standards.

## Overall dimensions

Model	Dimensions [mm]							
Model	ØD	В	Н	L	L1			
VENTS 100 M	100	159	135	88,5	23			
VENTS 125 M	125	180	150	94	25			
VENTS 150 M	150	206	182	106	25,5			

