MV 120 Series



Application

- Decoration of supply and exhaust vents of public, residential and industrial ventilation systems.
- Used for correct air flow distribution in premises.
- Wall or ceiling mounting.

Design

- Made of quality and durable plastic.
- Multi-element structure. The internal part is fixed to the base with latches for easy cleaning without dismantling.
- Screw fixing.
- The grille has slanted vanes.

Colour modifications



MV 120 – basic modification



- Wall or ceiling mounting.
- MV 120 s model with a protecting insect screen.



MV 120 R - model with an air flow regulator (R)



- Equipped with a movable flap for air flow regulation.
- Air pass is regulated with a tilt wand or pull cords.
- MV 120 Rs model with air flow regulator and a protecting insect screen.



MV 120 V - model with a round flange (V)



- Fitted with a round connecting flange for mounting with Ø 125 mm air duct.
- Suitable for direct mounting with VENTS VKO 125 fan.
- MV 120 Vs model with a round flange and a protecting insect screen.





MV 120 VR - model with a round flange and air flow regulator (VR)



- Fitted with a round connecting flange for mounting with Ø 125 mm air duct.
- Equipped with a movable flap for air flow regulation.
- Air pass is regulated with a tilt wand or pull cords.
- Suitable for direct mounting with VENTS VKO 125 fan.
- MV 120 VRs model with a round flange, air flow regulator and a protecting insect screen.



MV 120 VN - model with a flange with various diameters (VN)



- $\bullet~$ Fitted with a round connecting flange for mounting with Ø 100/110/120/130/150 mm air duct.
- MV 120 VNs model with a round flange with various diameters and a protecting insect screen.



MV 120 VNR – model with a flange with various diameters and air flow regulator (VNR)



- Fitted with a round connecting flange for mounting with Ø 100/110/120/130/150 mm air duct
- Equipped with a movable flap for air flow regulation.
- Air pass is regulated with a tilt wand or pull cords.
- MV 120 VNRs model with a round variable diameter flange, air flow regulator and a protecting insect screen.



Overall dimensions

Model	Dimensions [mm]						
	□В	□H	L	L1	D	Air pass, [m²]	Fig. no.
MV 120	186	142	15	_	-	0.0115	1, 2
MV 120 R	186	142	15	-	-	0.0062	1, 2
MV 120 V	186	142	15	45	125	0.0083	1, 3
MV 120 VR	186	142	15	45	125	0.0044	1, 3
MV 120 VN	186	142	15	115	100-150	0.009	1, 4
MV 120 VNR	186	142	15	115	100-150	0.0051	1, 4

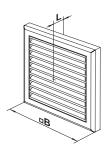


Fig. 1

HO

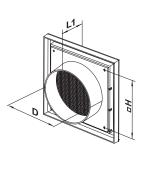


Fig. 3

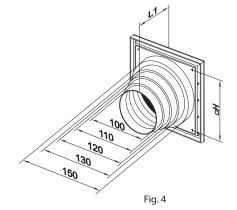


Fig. 2